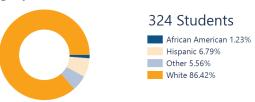
KANSAS STATE DEPARTMENT OF EDUCATION K.S.A. 72-5178 ACCOUNTABILITY REPORT 2020-2021

Girard High -Girard USD 248

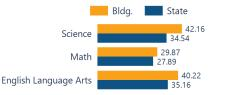
415 North Summit, Girard, KS 66743-1128 (620) 724-4326 www.girard248.org Principal: Todd Ferguson

Demographics

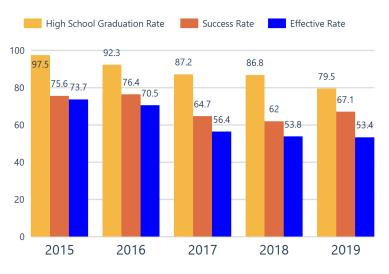


Academically Prepared for Postsecondary Success

The percentage of students who scored at Levels 3 and 4 on the state assessment.



District Postsecondary Effectiveness



System Accreditation Status: Accredited ESSA Annual Meaningful Differentiation: 2021 data not required Grades: 9-12 Superintendent: Blaise Bauer

District Kansans Can Star Recognition

	Gold	Silver	Bronze	Copper
Social-Emotional Growth				1
Kindergarten Readiness				
Individual Plan of Study			1	
Academically Prepared for Postsecondary				*
Civic Engagement			1	
High School Graduation	*		1	
Postsecondary Success		*		

Kansans CAN lead the world! Graduation 95% Effective Rate 70-75%	_
Five-Year Graduation Avg	The numerator
88.4%	and denominator in the Five-Year
Five-Year Success Avg	Averages contain total student counts over five
69.2%	years (2015-2019) and are rounded
Five-Year Effective Avg	to the nearest whole number.
61.2%	
95% Confidence Interval for the Predicted Effectiveness Rate 52.8 - 56.6%	_

Graduation Rate: The 4-year adjusted cohort graduation rate is the number of students who graduate in four years with a regular high school diploma divided by the number of students who entered high school as 9th graders four years earlier (adjusting for transfers in and out).

Success Rate: A student must meet one of the four following outcomes within two years of High School araduation.

1. Student earned an Industry Recognized Certification while in High School.

- 2. Student earned a Postsecondary Certificate.
- 3. Student earned a Postsecondary Degree.
- 4. Student enrolled in Postsecondary in both the first and second year following High School graduation.
- Effective Rate: The calculated Graduation Rate multiplied by the calculated Success Rate

GRADUATION RATE

The four-year adjusted cohort graduation rate is the percentage of students in a cohort, adjusted for transfers into and out of the school, district, or state, who graduate with a regular high school diploma within four years of entering high school.	93.2%	State: 88.1
ATTENDANCE RATE Rate at which students are present at school, not including excused or unexcused absences.	95.1%	State: 93.8
CHRONIC ABSENTEEISM Percentage of students who miss 10% or more of school days per year either with or without a valid excuse.	13.1%	State: 17.5
DROPOUT RATE The dropout rate is calculated annually and reflects the number of seventh– twelfth grade students who drop out in any one	0.9%	State: 1.7

e: School ESSA Expenditures Per Pupil

Expenditures reflect those for the normal day-to-day operation of schools as reported by the Local Education Agency. The following expenditures are excluded: capital outlay, school construction and building improvements, equipment and debt services.

Click here for State Financial Accountability.

\$13,373 State: \$12,863

The dropout of seventhschool year. A dropout is any student who exits school between October 1 and September 30 with a dropout EXIT code AND does not re-enroll in school by September 30.



K.S.A. 72-5178 Accountability Report 2020-2021

School Academic Success

State Assessment scores are displayed by student subgroup over three years time in three subjects: Math, English Language Arts (ELA), and Science. Assessment scores are not available for the 2020 school year.

ALL STUDENTS

	2018-19				2019-20		2020-21		
	Math	ELA	Sci	Math	ELA	Sci	Math	ELA	Sci
Level 1	40.00	27.69	38.80	N/A	N/A	N/A	16.09	11.49	26.50
Level 2	36.92	43.07	32.83	N/A	N/A	N/A	54.02	48.27	31.32
Level 3	16.92	24.61	20.89	N/A	N/A	N/A	21.83	28.73	30.12
Level 4	6.15	4.61	7.46	N/A	N/A	N/A	8.04	11.49	12.04

FREE AND REDUCED LUNCH STUDENTS

	2018-19				2019-20		2020-21			
	Math	ELA	Sci	Math	ELA	Sci	Math	ELA	Sci	
Level 1	52.94	35.29	37.50	N/A	N/A	N/A	30.00	26.66	50.00	
Level 2	32.35	41.17	40.62	N/A	N/A	N/A	56.66	50.00	25.00	
Level 3	8.82	20.58	18.75	N/A	N/A	N/A	10.00	16.66	10.00	
Level 4	5.88	2.94	3.12	N/A	N/A	N/A	3.33	6.66	15.00	

STUDENTS WITH DISABILITIES

	2018-19				2019-20		2020-21		
	Math	ELA	Sci	Math	ELA	Sci	Math	ELA	Sci
Level 1	N/A	N/A	N/A	N/A	N/A	N/A	N/A	N/A	58.33
Level 2	N/A	N/A	N/A	N/A	N/A	N/A	N/A	N/A	16.66
Level 3	N/A	N/A	N/A	N/A	N/A	N/A	N/A	N/A	25.00
Level 4	N/A	N/A	N/A	N/A	N/A	N/A	N/A	N/A	0.00

AFRICAN-AMERICAN STUDENTS

	2018-19			2019-20			2020-21		
	Math	ELA	Sci	Math	ELA	Sci	Math	ELA	Sci
Level 1	N/A	N/A	N/A	N/A	N/A	N/A	N/A	N/A	N/A
Level 2	N/A	N/A	N/A	N/A	N/A	N/A	N/A	N/A	N/A
Level 3	N/A	N/A	N/A	N/A	N/A	N/A	N/A	N/A	N/A
Level 4	N/A	N/A	N/A	N/A	N/A	N/A	N/A	N/A	N/A

HISPANIC STUDENTS

	2018-19				2019-20		2020-21		
	Math	ELA	Sci	Math	ELA	Sci	Math	ELA	Sci
Level 1	N/A	N/A	N/A	N/A	N/A	N/A	N/A	N/A	N/A
Level 2	N/A	N/A	N/A	N/A	N/A	N/A	N/A	N/A	N/A
Level 3	N/A	N/A	N/A	N/A	N/A	N/A	N/A	N/A	N/A
Level 4	N/A	N/A	N/A	N/A	N/A	N/A	N/A	N/A	N/A

N/A: To protect student privacy, when a subgroup has fewer than 10 students, the data are not displayed.

ACT Performance (2021 School Year)

Note: Not all eligible students completed an ACT.

ACT is a national college admissions exam that includes subject level tests in English, Math, Reading and Science. Students receive scores that range from 1 to 36 on each subject and an overall Composite score. This report provides the average Composite score for the 2021 graduating seniors who took the ACT as sophomores, juniors, or seniors.

Kansans CAN

Academically Prepared for Postsecondary Success

Percent



Percent at Levels 3 and 4 50 المادون دي 40 30



Percent at Levels 3 and 4



Percent at Levels 3 and 4



Percent at Levels 3 and 4

*To protect student privacy, when a subgroup has fewer than 10 students the data are not displayed. Assessment scores are not available for the 2020 school year.

Percent at Levels 3 and 4

*To protect student privacy, when a subgroup has fewer than 10 students the data are not displayed. Assessment scores are not available for the 2020 school year.

